

## Made to Measure

Steel Water Tanks



# Quality, strength, durability, efficiency & style of steel

Kingspan manufactures and supplies long lasting, quality, made to measure AQUAPLATE® steel water tanks and accessories for Australian homes and businesses. We've been doing it for over 80 years. Tanks come with a 10 year construction warranty\* and 20 year warranty\* against corrosion.





# 20 Year Guarantee\* For total peace of mind

- Australian made using quality Bluescope AQUAPLATE® Steel
- Tanks meet Australian Standard AS4020 for storage of drinking water and carry watermark certification
- Choose from 4 different steel tank shapes
- Select from a range of dimensions available, or we offer made to measure tanks to perfectly fit your space
- Full range of Colorbond® colours available



### Proudly Australian Made

Your Tank comes with:

- Inlet strainer with light guard
- Fitted overflow with mosquito screen
- Fitted outlet with watermarked brass ball valve
- The ability to select fitting locations on your tank to save time and money on plumbing
- Finished in Galvanised or a Colorbond® colour of your choice
- Delivery to the tank base or concrete pad onsite^
- Industry leading 20 year corrosion warranty\* and 10 year construction warranty\*



Metropolitan delivery to the tank base or concrete pad onsite available – we won't leave the tank on your driveway.^


- ^ Site delivery to Sydney, Melbourne and Brisbane Metro areas included.
- \* All our tanks come with a 10 year construction warranty and 20 year warranty against corrosion.

# Choose your tank in 5 easy steps

It's important that you get the tank that best suits your particular needs. Kingspan **made to measure** steel water tanks are designed to fit perfectly into your space and lifestyle.

# STEP


# Select the shape



#### Slimline

A great choice for tight spaces, allowing you to maximise the water storage capacity of the area available. Tailor the length, width and height to perfectly fit the space you have.

Capacities range from 600 litres up to 8,700 litres.



#### Modline

These water tanks have flat ends, giving them a modern look and a smaller footprint than the equivalent capacity Slimline tank. They help maximise water storage capacity in tight spaces and can be tailored to fit as required.

Capacities range from 770 litres up to 9,000 litres.



#### Round

Traditional round water tanks remain a popular choice, space permitting. Choose your diameter and height to perfectly fit the space you have.

Capacities range from 500 litres up to 29,000 litres.



### Square

The square shape gives these tanks a smaller footprint than the equivalent capacity
Slimline or Modline tanks.

Capacities range from 560 litres up to 7,900 litres.





## Select the size

Kingspan offers hundreds of sizes and dimension variations across all steel water tanks.

### Slimline

Here are some of our most popular tank sizes in the Slimline range.

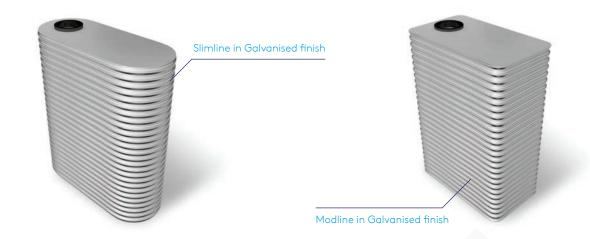




A great choice for tight spaces, allowing you to maximise the water storage capacity of the area available.

2000 Litres*	2000 Litres* 3000 Litres*		7000 Litres*	
700mmW	800mmW	1150mmW	1150mmW	
1700mmL	2200mmL	2600mmL	3300mmL	
1860mmH	1860mmH	1860mmH	2020mmH	
Tank weight 65kg Good for  - 336 toilet flushes  - 2 hours of hand watering  - 25 washing machine loads	Tank weight 90kg Good for  - 509 toilet flushes  - 3 hours of hand watering  - 38 washing machine loads	Tank weight 110kg Good for  - 839 toilet flushes  - 5 hours of hand watering  - 62 washing machine loads	Tank weight 145kg Good for  - 1182 toilet flushes  - 7 hours of hand watering  - 88 washing machine loads	

<sup>\*</sup> Note that maximum capacities differ depending on shape and measurements of tank.



### Modline

Here are some of our most popular tank sizes in the Modline range.



Made to measure



These water tanks have flat ends, giving them a modern look and a smaller footprint than the equivalent capacity Slimline tank.

300mmW 2600mmL 2020mmH veight 105kg	800mmW 3200mmL 2020mmH Tank weight 130kg
2020mmH	2020mmH
voight 105kg	Tank waight 130kg
for toilet flushes ours of d watering vashing	Good for  - 833 toilet flushes  - 5 hours of hand watering  - 62 washing machine loads
01	urs of d watering

<sup>\*</sup> Note that maximum capacities differ depending on shape and measurements of tank.

# STEP

## Select the size

Kingspan offers hundreds of sizes and dimension variations across all steel water tanks.

### Round





Traditional round water tanks remain a popular choice, space permitting.

Here are some of our most popular tank sizes in the Round range.  $\,$ 

3000 Litres* 5000 Litres*		8000 Litres*	10000 Litres*	
1860mmH 1860mmH		1860mmH	1860mmH	
1500mmDia	1900mmDia	2400mmDia	2700mmDia	
Tank weight 80kg Good for  - 547 toilet flushes  - 3 hours of hand watering  - 41 washing machine loads	Tank weight 105kg Good for  - 879 toilet flushes  - 5 hours of hand watering  - 65 washing machine loads	Tank weight 145kg Good for  - 1402 toilet flushes  - 8 hours of hand watering  - 105 washing machine loads	Tank weight 170kg Good for  - 1775 toilet flushes  - 10 hours of hand watering  - 133 washing machine loads	

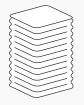
<sup>\*</sup> Note that maximum capacities differ depending on shape and measurements of tank.



### Square

Here are some of our most popular tank sizes in the Square range.





The square shape gives these tanks a smaller footprint than the equivalent capacity Slimline or Modline tanks.

2000 Litres*	3000 Litres*	4000 Litres*	5000 Litres*	
1100mmW 1300mmW		1500mmW	1700mmW	
2020mmH	2020mmH	2020mmH	2020mmH	
Tank weight 65kg Good for  - 336 toilet flushes  - 2 hours of hand watering  - 25 washing machine loads	Tank weight 90kg Good for  - 509 toilet flushes  - 3 hours of hand watering  - 38 washing machine loads	Tank weight 105kg Good for  - 668 toilet flushes  - 4 hours of hand watering  - 50 washing machine loads	Tank weight 115kg Good for  - 960 toilet flushes  - 5 hours of hand watering  - 72 washing machine loads	

 $<sup>^{\</sup>star}$  Note that maximum capacities differ depending on shape and measurements of tank.



Australian made water tanks using quality Bluescope Steel. Made to measure to work with your space and give you the perfect fit.





Shale  $\mathsf{Grey}^{\scriptscriptstyle\mathsf{M}}$ 

 $Mangrove^{M}$ 

## Select a colour

Choose from a huge range of Colorbond® colours, or go for a Galvanised steel finish.

### Colerbond

of the printing process may affect colour tones. Colorbond® colours are available as genuine or

painted colours.



Wallaby™



# Select fitting position

When placing your order you have the option to nominate your fitting locations. The standard fittings available are:



#### **INLET**

400mm inlet strainer with light guard fitted in tank lid.



### **OUTLET**

25mm zinc outlet with watermarked brass ball valve fitted at the bottom of the corrugation of the tank wall.



#### **OVERFLOW**

90mm (100mm NSW only) overflow with mosquito screen fitted on the top corrugation of the tank wall.

DEFAULT FITTING POSITION	INLETS	OUTLETS	OVERFLOW
SLIMLINE  WALL SIDE  TO BE THE STATE OF THE	2 x 400mm inlet strainers with light guards Positions A & C	1 x 25mm fitted outlet with watermarked ball valve Position 6	2 x 90mm (100mm NSW only) fitted overflows with mosquito screen Positions 6 & 12
MODLINE  1  WALL SIDE  1  10  9  8	2 x 400mm inlet strainers with light guards Positions A & C	1 x 25mm fitted outlet with watermarked ball valve Position 6	2 x 90mm (100mm NSW only) fitted overflows with mosquito screen Positions 6 & 12
ROUND 11 12 10 9 8 7 4	1 x 400mm fitted Inlet strainer with light guard Position 12	1 x 25mm fitted outlet with watermarked ball valve Position 1	1 x 90mm (100mm NSW only) fitted overflow with mosquito screen Position 12
SQUARE  11 12 1  10	1 x 400mm fitted Inlet strainer with light guard Position 12	1 x 25mm fitted outlet with watermarked ball valve Position 1	1 x 90mm (100mm NSW only) fitted overflow with mosquito screen Position 12



# Select optional accessories

Select from a range of accessories and pumps including the Evolution MkIII pump and High-flow filter.

### Kingspan Evolution MkIII integrated pump system

- Offers the advantage of reducing installation time by half and saving costs, while improving the appearance of your tank system.
- Whole unit fits neatly on top of and inside the tank, instead
  of on the wall, resulting in a more efficient use of space and
  a better overall appearance.
- When the tank runs out of water or when there is a power outage, the pump automatically switches to mains water.

### High-flow filter

- This innovative High-flow water filtration system is an Australian first, developed and manufactured exclusively by Kingspan.
- Designed to stop the common issue of overflow flooding, or dampness around the tank, the High-flow filter is designed to be the best filtration on the market.
- Has the ability to handle water collection from the entire roof area and can manage water flow rates of up to 600 litres per minute.

## These optional accessories come built into your tank.



**Evolution MkIII** 

High-flow



### Quick installation & neater appearance

Kingspan Steel Water Tank + Evo Mklll pump can be installed in half the time of other tank and pump systems, based on average installation time.











### Can't find what you want?

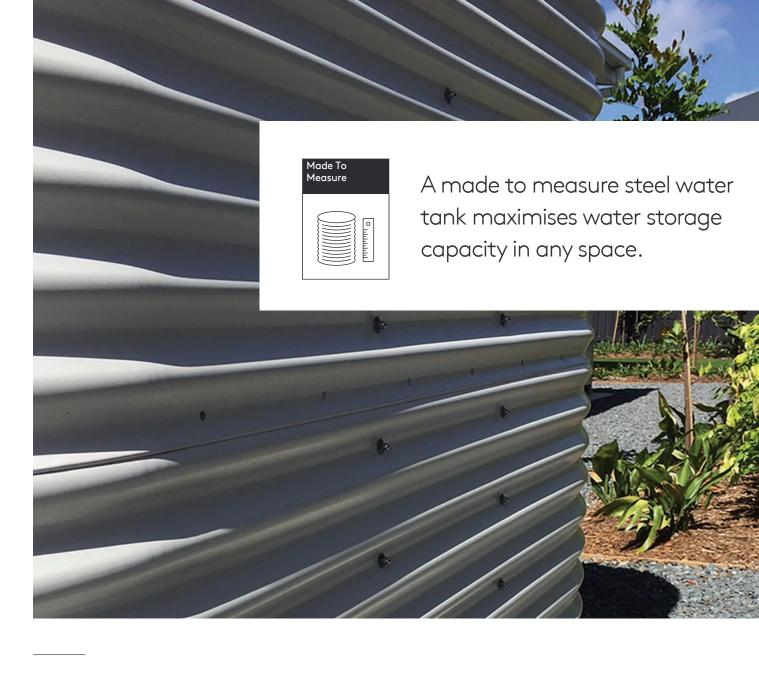
Visit kingspanwater.com.au/size-a-lator and create a custom water tank in less than 60 seconds with the Kingspan Size-a-lator.



### ۹¢ **۸**

# Water tank order/enquiry form

OR	<b>ry</b> – For an Enquiry, tick th – Email completed order f				
Slir	E (Refer to page 2)  mline  JALL SIDE  9  8	Modline  Modline  1  1  1  1  10  9		Round  10  10  10  10  10  10  10  10  10  1	Square  11 12 1 10
O2 SIZE (	Refer to page 3)	Length		Height	
03 COLO	OUR (Refer to page 4) OR	Colorbond® Colo	ur		
Inlets	NGS POSITION (Refer	to page 7) Outlets Default posit	ion <b>OR</b>	Overflow  Default p	position <b>OR</b>
Evolution M  OR Other:	ESSORIES (Refer to page klll Integrated Pump Syste	m* Hi	igh-flow Filter*		
	OMER DETAILS				
Date			Purchase Order		
Name			Site Address		
Email					
Phone Mobile			Special Instructions		







#### **OUR LOCATIONS**

We manufacture at each of our three locations:

#### **SYDNEY**

02 8889 5400 3 Herbert Place Smithfield NSW 2164

Deniliquin Warehouse/Depot Lot 2 Wakool Road Deniliquin NSW 2710

#### **MELBOURNE**

03 8364 0800 860 Cooper Street Somerton VIC 3062

#### BRISBANE

07 3089 1000 93 Magnesium Drive Crestmead QLD 4132

#### PERTH

14 Ballantyne Road Kewdale WA 6106

**Authorized Dealer:** 

**IRRIGATIONBOX** 

sales@irrigationbox.com.au www.irrigationbox.com.au



#### PRODUCT WARRANTY\*

With a Kingspan tank, you can rest assured that you have support for the long term. Kingspan Environmental Pty Limited warrants the AQUAPLATE® range of steel water tanks as follows:

- 20 year minimum life prior to perforation due to corrosion, as detailed in the AQUAPLATE® product warranty\*.
- 10 year construction warranty\* covering the assembly and sealing of









